



PRODUCT FEATURES

VENTRA F is a multi louvred ventilator that provides an economic, nonpowered method of ventilation, allowing the removal of large quantities of warm air and / or smoke from a building within a short period of time. The VENTRA F is suitable for air feed (facade), air extraction (facade) and natural lighting.

The vents are manufactured according to ISO 9001 quality control standards. The vents are formed from high quality corrosion resistant aluminium, to ensure low maintenance requirements and watertightness.

Various methods of operation using pneumatic or electric actuators are available. The ventilator design produces a versatile economic unit suitable for a wide range of applications. Available on large dimensions, up to 2400 x 3804 mm (width x length).





TYPICAL APPLICATIONS

Versatile scope of applications on facades, with an installation angle close to 90°. Installations: industrial buildings, warehouses, logistics centres, shopping centres, atria, among others.

MATERIALS

Tempered aluminium, sea water and corrosion resistant (EN AW 5754).

Corrosion resistant bearings.

Built-in weather resistant hydrophobic tape.

Note: aluminum is supplied untreated as standard. Possibility of being supplied with electrostatic painting (in any RAL color).

DIMENSIONS

Facade opening width: 300 - 2400 mm. Facade opening length: 737 - 3804 mm (17 louvres, max.).

OPENING ANGLE

Open angle from 0° up to 90°.

CONTROLS NATURAL VENTILATION

P1: single pipe compressed operation. P2: double pipe compressed air operation.

M230V: electric motor.

CONTROLS FIRE VENTILATION

P1F: single pipe compressed air operation with fire function. **P2F:** double pipe compressed air operation with fire function.

M24V: electric motor.

LOUVRES

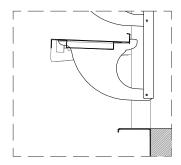
AL Single aluminium.

AL ISO Double insulated aluminium.
PC16 Polycarbonate 16 mm, clear or opal.
PC25 Polycarbonate 25 mm, clear or opal.

GLASS Single or double glass.

BASES

Single aluminium. Possibility of insulated flange.



DETAIL 01 single aluminium

FLANGES

S1	Flange for single glass.
S2	Flange for double glass.
S3	Flange for roofs, 45° bended.
S4	Flange for roofs and facades.

S5 Flange for upstand, 90° bended downwards.

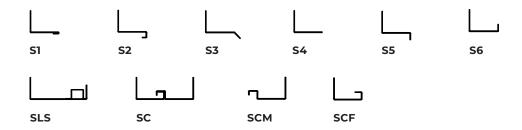
S6 Flange 90° bended upwards.

SLS Flange for skylight connection, for different polycarbonate thicknesses.

SC Flange for connection with other flange (vents connection). Male or female connection.

SCM Flange for male connection. **SCF** Flange for female connection.

^{*}Custom fanges design and insulated flanges available upon request



WEIGHT

Depends on dimensions and type of materials.

OPTIONS

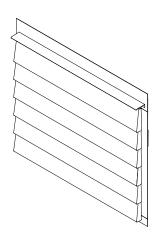
Custom dimensions. Powder-coated design (any RAL colour). Bird or insect mesh.

REGULATIONS

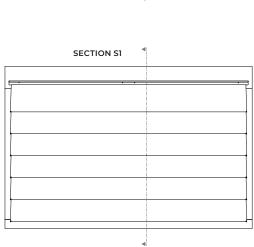
The system has been tested and is certified in accordance with EN 12101-2.

DIMENSIONS/ LOUVRES TABLE

NUMBER OF LOUVRES															
	3	4	5	6	7	8	9	10	11	12	13	14	15	16	17
WIDTH (mm)	LENGTH (mm)														
300 600 1000 1800 2000	737	944	1164	1384	1604	1824	2044	2264	2484	2704	2924	3144	3364	3584	3804

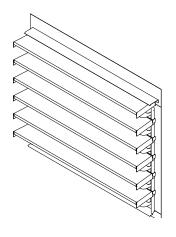


PERSPECTIVE VIEW CLOSED

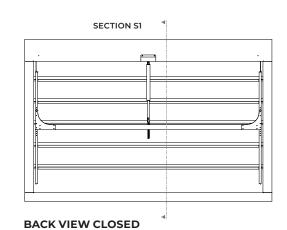


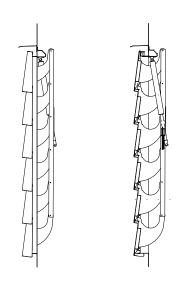
SECTION S1

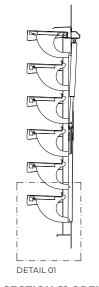
FRONT VIEW CLOSED

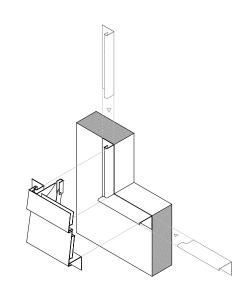


PERSPECTIVE VIEW OPEN









SIDE VIEW CLOSED SECTION ST CLOSED

SECTION SI OPEN

BASE ASSEMBLY PERSPECTIVE